

MGI Tech Co.,Ltd

Building 11, Beishan Industrial Zone, Yantian District, Shenzhen.CHINA 518083

Version: February 2022

Information in this brochure is updated to [02/01/2022] and only for your reference. In no event shall the brochure be regarded as warranty or commitment made by MGI Tech Co., Ltd. All rights and obligations shall be subject to the final executed agreement.



en.mgi-tech,comMGI-service@mgi-tech.com

UNLEASH YOUR ULTIMATE SEQUENCING SPEED

Benchtop Genetic Sequencer **DNBSEQ-G99**

- Rapid sequencing
 Only 12 hrs for PE150 (from loading to FASTQ)
- Flexible throughput Independent loading and running of dual flow cells.
- Bioinformatics integrated Option to include built-in bioinformatics module to support sequencing and advanced analysis in a single machine.





For Research Use Only. Not for use in diagnostic procedures

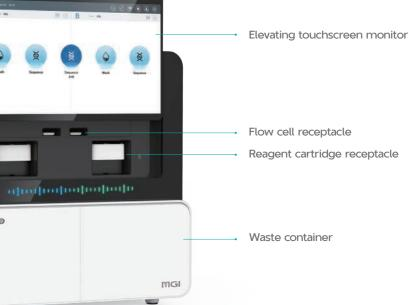
MGI' S PROPRIETARY DNBSEQTM_ TECHNOLOGY

Genetic Sequencer **DNBSEQ-G99**





DNBSEQ-G99 is developed based on MGI's core DNBSEQ™ sequencing technology, Enabled by innovations in biochemistry, optics, fluidics, temperature control, and other core systems, DNBSEQ-G99 boasts the fastest speed amongst all medium-to-low throughput sequencers globally. DNBSEQ-G99 is especially applicable for targeted oncology panel sequencing, infectious disease sequencing, oncology methylation sequencing, small whole-genome sequencing, low-depth whole genome sequencing, individual identification, small panel sequencing of 24-28 samples, or whole-exome sequencing of 1-4 samples.



DNBSEQ-G99 also comes with an optional build-in bioinformatics module, which allows advanced analysis to begin automatically after the sequencing run. This facilitates a tremendously efficient and simple workflow, thus accelerating the application of omics technology to advance global life sciences and clinical research.

Designed for Simplicity

Newly designed flow cell, reagent cartridge, and user interface are introduced in DNBSEQ-G99, providing laboratory personnel with unparalleled ease and peace of mind in the entire sequencing workflow, A built-in bioinformatics module can also be included, achieving from sample to report all in one equipment.





Novel Reagent Cartridge Design

- Pre-loaded reagents within cartridge, one-step operation: simply press to load
- Sequencing and cleaning cartridges combined 2-in-1, cleaning initiates automatically after run.



Built-in Bioinformatics Module

- Advanced analysis begins automatically after run, and supports Bioanalysis by Sequencing (BBS) mode
- ZLIMS-compatible, achieve efficient workflow management and local data output



Intelligent Interaction

- Visualize the entire sequencing process in real-time
- Intuitive animations are included to guide flow cell loading, minimizing operational errors




Data Security

- Designed based on GDPR privacy protection requirement
- Secure storage to safeguard your sensitive data

Flexible Customize your run

DNBSEQ-G99 is the only medium-to-low throughput sequencer with a dual flow cell loading configuration, providing ultimate flexibility in sequencing throughput. The dual flow cells can be decide number of flow cells to operate in accordance with the sample size and requirements.





Reagent cartridge






Bioinformatics module Analysis automatically begins after eac

Speed for your time-sensitive needs

To achieve the fastest sequencing speed in its range, DNBSEQ-G99 incorporates innovatively optimized flow cell, biochemistry process, fluidics, optics, temperature control and other core systems. The result is supreme sequencing efficiency, while



High Density Flow Cell

- 600nm pitch high density patterning
- 68% more DNB loading per unit area
- Novel triangular configuration



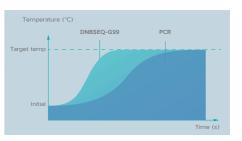
Surpassing the Optical **Diffraction Limit**

- In-house developed ultra-high quality objective lens
- Improvement of signal capture efficiency by decreasing scan area



Super Fast Biochemistry

- 10s rapid fluorescence reaction
- Biochemistry incubation reaction sped up from minutes-range to seconds-range



Rapid Temperature Control

- ~7 °C/s for heating and cooling
- Doubles the heating and cooling speed of conventional PCR instrument

Superior Performance

Performance Parameters

DNBSEQ-G99 delivers uncompromised high data quality. A multitude of applications can be executed on DNBSEQ-G99, such as targeted sequencing, small genome and Low pass WGS WGS sequencing, etc.

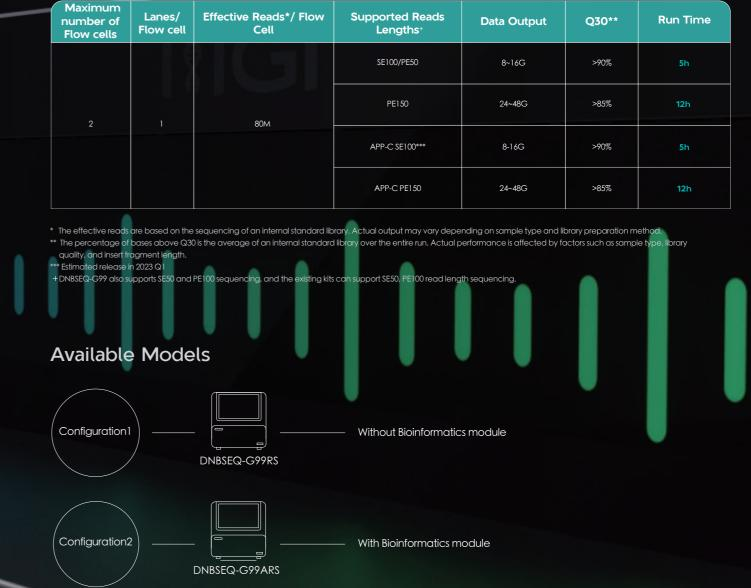
In addition, DNBSEQ-G99ARS supports the retrieval of data at intermediate time points under the Bioanalysis by Sequencing (BBS) mode. Users can obtain the first batch of summary report as quick as 2.5 hrs from the start of sequencing run (read length: SE40).

				Samples per Run		
Method	Application	Recommended read length	Data size per Sample	1 flow cell	2 flow cells	
				80M reads	160M reads	
	Oncology panel	PE150	Small panel: ~1Gb	24	48	
Targeted	Genetic disease diagnosis (small panel)	PE150	Thalassemia:~0.2Mb Deafness:~5Gb	4	8	
Capture/ Multiplex PCR	ATOPlex panel	PE100/PE150	Respiratory tract panel: 5M reads COVID-19 panel: 5M reads	16	32	
	WES	PE150	~15Gb	1-2	2-4	
Methylation	Oncology targeted methylation panel	PE150	~5Gb	4	8	
Small Genome	Metagenomics for pathogen detection	SE50, SE100	20M reads	4	8	
Sequencing	Microbial WGS	PE100, PE150	Single bacterium: ~1Gb	16-24	32-48	
Low pass	NIPT	SE35				
whole-genome sequencing	PGS	SE35	10M reads	8	16	
Transcriptome sequencing	RNA-Seq	SE50/PE100/PE150	Expression profiling: ~1Gb Transcriptome: ~8Gb	2-4	4-8	

① Recommended data output and sample numbers are only for reference, actual application will require optimisation adjustments.

Longer read lengths will be released in 2023.

③ ▶ Recommend method



ed Reads gths⁺	ds Data Output Q30**		Run Time
/PE50	8~16G	>90%	5h
50	24~48G	>85%	12h
E100***	8-16G	>90%	5h
PE150	24~48G	>85%	12h

Oncology Application Low Frequency Variants Detection

Experiment Scheme

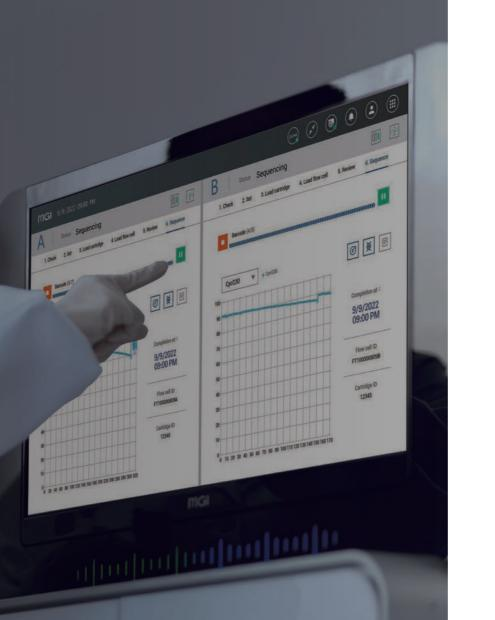
Sample: Lung cancer ctDNA standards, diluted to 1%, 0.5%, 0.2%, and 0.1% variant ctDNA samples Library prep: Targeted capture kit from third party Sequencing strategy: PE100 dual-barcode sequencing, 4 repeated runs were tested **Objective:** To test DNBSEQ-G99 variant detection capability

Sequencing Summary

The 4 runs generated 126M reads on average, Q30 >93%, with excellent uniformity observed.

Analysis Summary

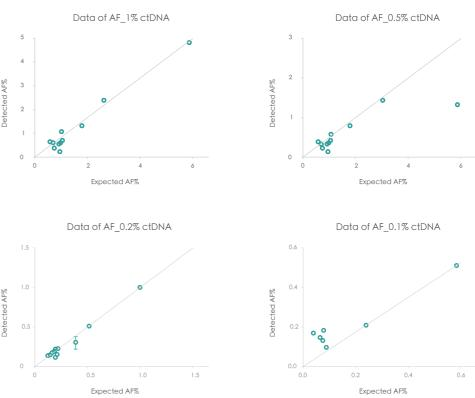
• 100% detection of SNV mutation sites in the samples (1%,0.5%,0.2%, 0.1%).

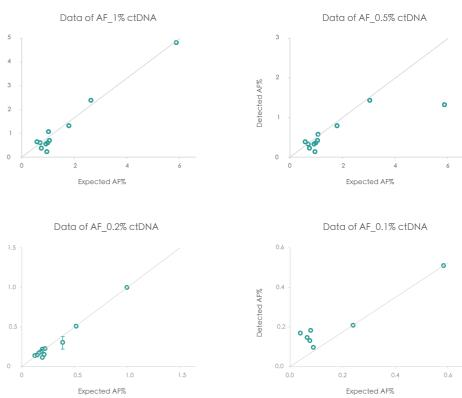


• Sequencing Result

	Total reads (M)	Q30	EstErr(%)	Time (h)
Mean value	126.22	94.00	0.22	9.15
Standard deviation	7.41	0.52	0.02	0.11

• Analysis Result





For Research Use Only. Not for use in diagnostic procedures.

Oncology Application Methylation Sequencing (Targeted Capture)

Experiment Scheme

Sample: Fragmented DNA from 4 cell lines Library prep: Targeted capture double stranded library kit from third party Sequencing strategy: PE100 dual-barcode sequencing, 2 repeated runs were tested Objective: To evaluate DNBSEQ-G99's compatability with low-diversity libraries, and data uniformity for targeted methylation regions.

Sequencing Summary

Without addition of a spike-in balanced library, 2 runs had an averafe output of 101M reads, with Q30 >86%, showing good compatibility with the low diversity libraries.

Analysis Summary

- Highly concordant average methylation fractions (AMF) measured between both runs for all tested samples.
- For results of the same samples on different instruments: AMF of the samples is highly consistent.



9/9/2022 09:00 PM

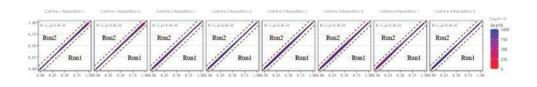
12MS


华大智道 MGI

• Sequencing Results

	Total reads (M)	Q30(%)	SplitRate (%)	Time (h)
Run 1	103.12	86.42	98.36	9.20
Run 2	99.08	90.57	98.02	9.15

• Analysis Results





Small Genome Sequencing Pathogen detection

Experiment Scheme

Sample: 4-pooled 1% reference microbial community standards Library prep: MGIEasy FS DNA Library Prep Set Sequencing strategy: PE100 single-barcode sequencing Objective: Assess DNBSEQ-G99's capability to identify unknown pathogens

Sequencing Summary

Output of 110M reads, Q30 >95%, exceeding data amount required for analysis.

Analysis Summary

- Pathogen fast identification (PFI) was used for analysis, and the pathogen identification results were consistent with reference microbial community in terms of detected species and abundance.
- Fluctuation in abundance CV was lower than 2%, indicating high accuracy.

• Sequencing Results

	Total reads (M)	Q30(%)	SplitRate (%)	Time(h)
Output	110.17M	95.22	96.95	9

• Analysis Results

Species	Sample 1	Sample 2	Sample 3	Sample 4	Standard abundance	mean	SD	CV
Salmonella enterica	15.87%	15.60%	15.72%	15.87%	12.00%	15.77%	0.13%	0.82%
Pseudomonas aeruginosa	14.12%	14.00%	13.83%	14.12%	12.00%	14.02%	0.14%	1.00%
Bacillus subtilis	13.30%	13.14%	13.46%	13.30%	12.00%	13.30%	0.13%	0.98%
Escherichia coli	11.75%	12.32%	11.90%	11.75%	12.00%	11.93%	0.27%	2.26%
Enterococcus faecalis	11.13%	11.30%	11.24%	11.13%	12.00%	11.20%	0.08%	0.71%
Listeria monocytogenes	11.12%	11.02%	11.12%	11.12%	12.00%	11.10%	0.05%	0.45%
Staphylococcus aureus	10.18%	10.23%	10.30%	10.18%	12.00%	10.22%	0.06%	0.59%
Limosilactobacillus fermentum	9.52%	9.48%	9.46%	9.52%	12.00%	9.50%	0.03%	0.32%
Cryptococcus neoformans	1.49%	1.49%	1.52%	1.49%	2.00%	1.50%	0.02%	1.33%
Saccharomyces cerevisiae	1.47%	1.42%	1.45%	1.47%	2.00%	1.45%	0.02%	1.38%

Small Genome Sequencing Phage Assembly

Experiment Scheme

Sample: 16 pure bacteriophage cultures Library prep: MGIEasy universal DNA library prep set Test Strategy: PE150 dual-barcode Test Purpose: Assess DNBSEQ-G99 capability for assembling whole bacteriophage genome

Sequencing Summary

Output of 106M reads, Q30 >92%, exceeding data amount required for analysis.

Analysis Summary

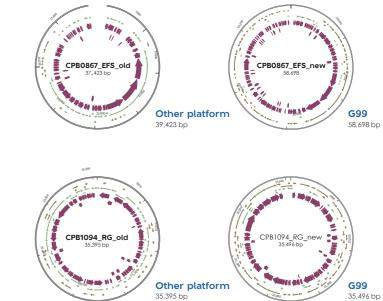
- Conserved protein genes for phage capsid, portal, and terminase were successfully detected in the G99 assemblies.
- G99 outperforms other platform for bacteriophage whole genome assembly, achieving higher assembly integrity.

• Sequencing Results

	Total reads (M)	Q30(%)	SplitRate(%)	Time (h)
Output	106.99M	92.32	97.97	12

• Analysis Results









Hardware Specifications

Model	DNBSEQ-G99RS DNBSEQ-G99ARS	Outputs FASTQ files Equipped with bioinformatics module for advanced analysis		
Dimensions/Net Weight	607*680*640 mm/~140kg			
Power	Rated Voltage Rated frequency Rated Power	100V-240V 50/60Hz 1000 VA, [working current]: ≥10A		
	LCD touch screen			
Touch Screen	Touch screen size Touch screen resolution	21.5 inch 1920×1080		
Maximum Sound Pressure	75 dB(A)			
Shell Protection Grade	IPXO			
Operating Environment Requirements	Temperature Relative Humidity Atmospheric Pressure Maximum Altitude (above sea level)	19-30 ℃ 20-80 %RH 70 kPa-106 kPa 3000 m		
Computer Configurations	CPU Internal Storage HDD Operating System	Intel 19-10900e 2.80 GHz 64 GB 6 TB Windows 10		
Bioinformatis Module Configuretions	CPU Memory System Disk Cache Disk Storage Disk Ethernet	Intel Xeon 5220\$ 18C/36T 2.7GHz *2 256 GB 960 GB 960 GB 32TB Gigabit Ethernet RJ45*2		

Ordering Information


Cat. No	Product Name
900-000607-00	DNBSEQ-G99RS
900-000609-00	DNBSEQ-G99ARS
940-000409-00	High-throughput Sequencing Set (G99 SM FCL SE100/PE50)
940-000410-00	High-throughput Sequencing Set (G99 SM FCL PE150)
940-000413-00	High-throughput Sequencing Set (G99 SM FCL APP-C PE150)
940-000624-00	DNBSEQ-G99RS Cleaning Reagent Kit
Selected as needed	UPS

"Unless otherwise informed, StandardMPS and CoolMPS sequencing reagents, and sequencers for use with such reagents are not available in Germany, Spain, UK, Hong Kong, Sweden, Belgium, Italy, Finland, Czech Republic, Switzerland, Portugal, Austria and Romania. No purchase orders for StandardMPS products will be accepted in the USA until ofter January 1, 2023.

MGI Global Presence

Technical Support Available Globally

The MGI technical support team has a complete global coverage, including technical service centers in major international regions and multiple locations to maximize customer satisfaction.



Online technical support accessible worldwide. with a fully functioning call center (Toll-Free Hotline 4000-966-988) (9:00AM-12:00PM,13:00PM-18:00PM, Beijing time (GMT+8), workday). Multi-language online training courses coming soon.

Comprehensive Instrument Service and Warranty Plans Globally



Warehouses in Shenzhen. Wuhan, Qingdao. Tianjin. Hong Kong, Taipei, Singapore(Asia-Pacific), Brisbane (Australia Oceania), Riga (Latvia, Europe), and San Jose (the USA, Americas) are established to ensure sufficient supply of maintenance parts for major regions.



Free installation and system verification serturn your investment into production.



MGI is responsible for any manufacturing def labor parts and travel charges.



One free instrument preventive maintenanc extended warranty support plans.

the world provide timely and effective technical support and

ao, Tianjin, Hong Kong (China), Brisbane (Australia), Singapore, parts for machine maintenance.

s (inclusive of necessary reagents and consumables) to quickly

ts or faults on the system within the warranty. Warranty covers

provided with warranty, along with a variety of available

MGI Genetic Sequencers



DNBSEQ-E25 Reads per flow cell: 25 Number of flow cells: 1



DNBSEQ-G99 Reads per flow cell: 80M Number of flow cells: 2 Data output: 8-48GB



DNBSEQ-G50

Reads per flow cell: 100-500M Number of flow cells: 1 Data output: 10-150GB



DNBSEQ-G400 Reads per flow cell: 300-1800M Number of flow cells: 2 Data output: 55-14400GB



@About MGI Tech Co., Ltd

MGI Tech Co., Ltd. (referred to as MGI) is committed to building core tools and technology to lead life science through intelligent innovation. MGI focuses on R&D, production and sales of DNA sequencing instruments, reagents, and related products to support life science research, agriculture, precision medicine and healthcare. MGI is a leading producer of clinical high-throughput gene sequencers, and its multi-omics platforms include genetic sequencing, mass spectrometry, medical imaging, and laboratory automation. Founded in 2016, MGI has more than 1800 employees, nearly half of whom are R&D personnel. MGI operates in more than 80 countries and regions and has established multiple research and production bases around the world. Providing real-time, comprehensive, life-long solutions, its vision is to enable effective and affordable healthcare packages for all.



DNBSEQ-T7

Reads per flow cell: 5000M Number of flow cells: 4 Data output: 250-6000Gb



DNBSEQ-T10x4 Reads: 27.5-45Billion Number of flow cells: 8 Data output: 66-72TB